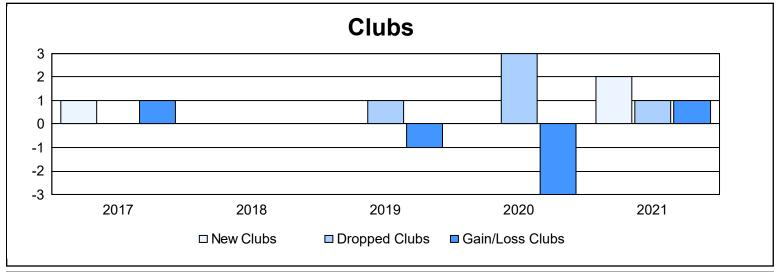
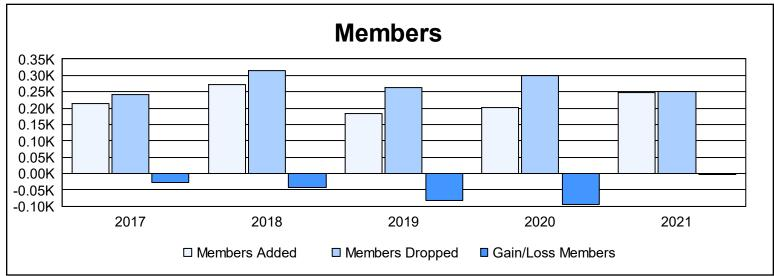
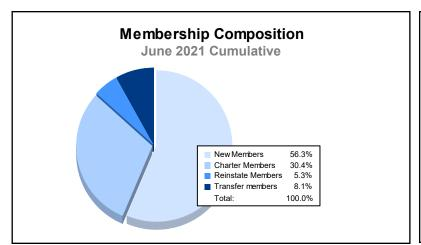
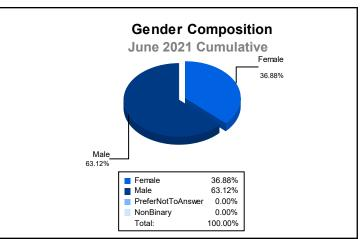
District 5M 9 As of June 2021 Cumulative

Year	New Clubs	Dropped Clubs	Gain/ Loss Clubs	New Members	Charter Members	Reinstate Members	Transfer Members	Total Member Added	Total Members Dropped	Gain/ Loss Members
2016-2017	1	0	1	158	34	14	8	214	242	-28
2017-2018	0	0	0	236	2	13	20	271	315	-44
2018-2019	0	1	-1	152	3	17	11	183	264	-81
2019-2020	0	3	-3	153	11	15	24	203	298	-95
2020-2021	2	1	1	139	75	13	20	247	250	-3
Average	1	1	0	168	25	14	17	224	274	-50









MBR0065 Page 2 of 2 5/10/2022 2:53:44AM